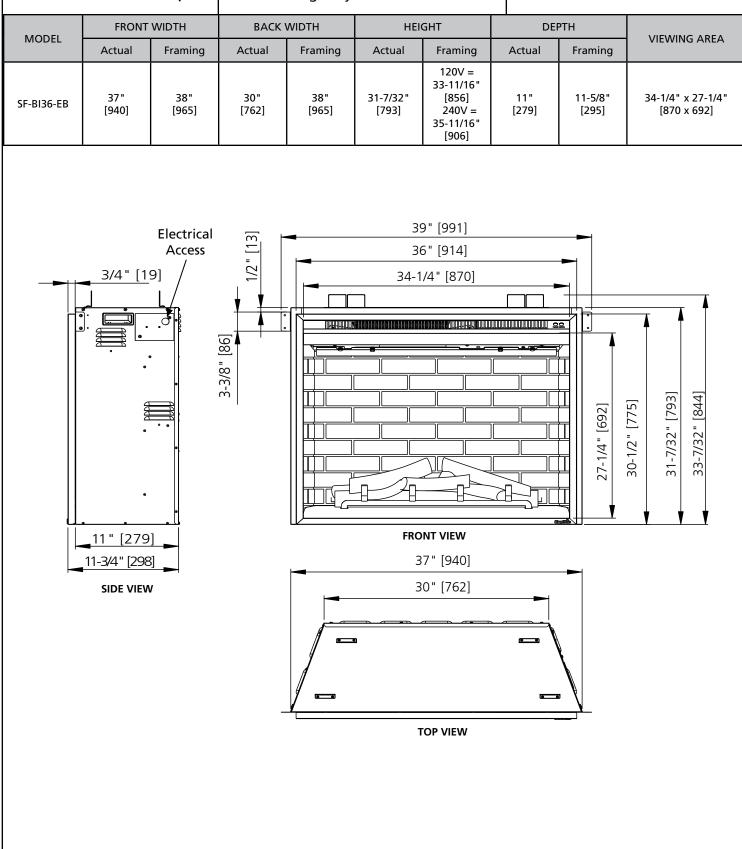
Specifications	
Shacifications	
Specifications	

Please consult the manufacturer's installation manual for all details and requirements before making a final design layout decision.

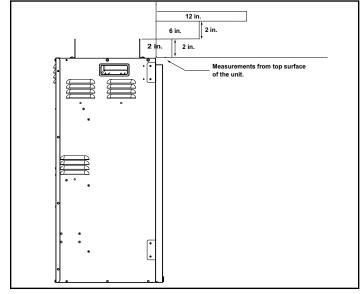
36" Built-In Electric Fireplace



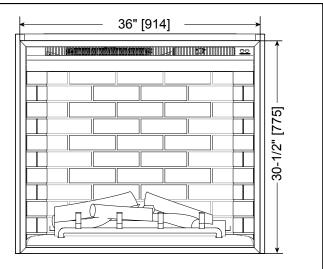
MINIMUM CLEARANCES TO COMBUSTIBLES

AREA	120V	240V
SIDES	0 "	0 "
FLOOR	0 "	0 "
ТОР	0 "	2" [51]
ВАСК	0 "	0 "
FRONT	36" [914]	36" [914]

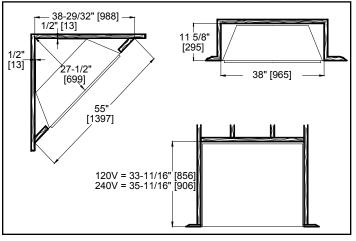
MANTEL PROJECTIONS



FINISHING DIMENSIONS



APPLIANCE LOCATION



PRODUCT LISTING CODES		
US	CSA 22.2 No 46-M1988	
INTERNATIONAL	CSA 22.2 No 46-M1988	

Product information provided is not complete and is subject to change without notice. Product installation must adhere strictly to instructions accompanying product to avoid risk of fire and potential injury.





